

Using Observability to Guide Professional Growth

Jimmy McGill, VPE, Code Climate He/Him





Three Key Questions

- Are the changes I'm making effective?
- Where do I need to focus on growth?
- What should I be seeing, that I'm not?



Your Network

- Shared challenged and context
- Great sounding board
- Unique perspectives & experience
- + Filtered through your own perspectives



Your Team

- Most important source of feedback
- Measure of how you're being perceived
- 🜟 High latency
- Accuracy is situational

What is Observability?


The comprehensive collection of data as a way to build an understanding of the ways in which a complex system is functioning




This data exists today




Data is objective




Data is objective



Data is timely



Data is timely



Data creates shared language



March 2020




Software delivery performance metric	Elite	High	Medium	Low
Deployment frequency For the primary application or service you work on, how often does your organization deploy code to production or release it to end users?	On-demand (multiple deploys per day)	Between once per week and once per month	Between once per month and once every 6 months	Fewer than once per six months
Lead time for changes For the primary application or service you work on, what is your lead time for changes (i.e., how long does it take to go from code committed to code successfully running in production)?	Less than one hour	Between one day and one week	Between one month and six months	More than six months
Time to restore service For the primary application or service you work on, how long does it generally take to restore service when a service incident or a defect that impacts users occurs e.g., unplanned outage or service impairment)?	Less than one hour	Less than one day	Between one day and one week	More than six months
Change failure rate For the primary application or service you work on, what percentage of changes to production or released to users result in degraded service (e.g., lead to service impairment	0%-15%	16%-30%	16%-30%	16%-30%


Is Team
Observability
right for you?



Challenge #1: Trusting the Data



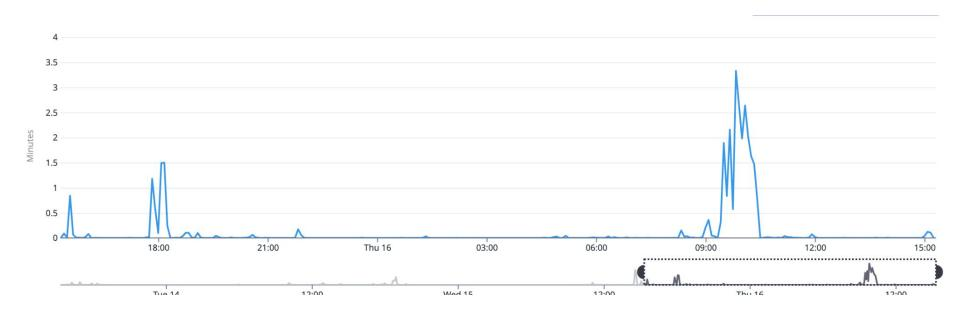
Challenge #1: Trusting the Data



Challenge #2: Using it correctly



Challenge #3: Collecting context





Enjoy!